

# Gunnebo PreSec

**Automated Pre-Security Gate** 





#### **PreSec**

The Gunnebo PreSec is a pre-security gate developed for interfacing to the airports passenger flight information system and check the validity of the passenger entitlement to enter the security area.

The integrated reader in conjunction with the application running on the integrated PC, will confirm that the boarding pass is valid for the day of travel, the availability of the flight and other specific security items to allow the passenger to proceed in their passage through the airport.

The PreSec is located prior to the security before the traveller enters the security screening area, this being a major security junction between airside and landside.

The passenger interface and gate usage is simple and ergonomically optimized. A wide 10.1' LCD display can be mounted in different positions position give proper instructions to the passenger.

Passage transit is controlled by Gunnebo's unique algorithm by means of a dense sensor array, providing reliable detection of fraud attempts as well as reliable confirmation of passenger's transit into secure area.

The gate can be upgraded with a passport/document reader and biometric capture devices which linked to the boarding pass verification provides greater security.

# **Technical Specifications**

Highly reliable and long lasting brushless DC digital servomotor

### **Materials**

Casework: AISI 304 grained stainless-steel Moving panels: 10mm tempered clear glass Side panels: 10mm tempered glass

# Operating Modes

#### **Entry**

Controlled uni-directional with single person detection

#### **Exit**

Exit mode optionally operated by a push button located on the exit side

### **Emergency**

In power failure condition or when a remote emergency signal is sent

#### **Stacking Option**

If passengers present their boarding passes directly one after the other, the gates does not need to close between them. It counts the passages and closes after the person who presented the last boarding pass. This feature provides flow rates of up to 60 passengers per minute.

# **Passenger Sensors**

Gunnebo unique single person detection system and algorithm with a total of 16 sensors including safety sensors to comply to the latest EU safety regulations.

# **Controlling Unit**

Gunnebo dedicated gate controller architecture

# **Configuration and Remote Control**

Manual configuration with onboard push buttons and display.

Full remote control and diagnostics through ModBus Protocol on RS232.





# Connectivity

#### Gate

- Modbus Protocol on RS232
- Digital I/O

#### **Embedded PC**

- 4 x RS232
- 4 x USB2.0
- LVDS and HDMI Video
- 2 x Ethernet

# **LCD Colour Display**

- 10.1' WXGA 800x1280 resolution
- Elegant thin housing, with embedded status light
- Touch screen option available
- Entry leg and central position options

# **Status Lights**

LED way mode red/green indicator on top of display panel (visible on both sides) to indicate the status of the lane to an agent observing the gate.

Green/Red status lights around the 2D barcode reader and printer to indicate to the passenger that they should present a boarding pass or take a receipt for a newly allocated seat.

Gate-End-Display informing queuing passengers in front of the gate about the status with a Green Arrow/Red Cross pictogram.

Ergonomic and elegant design

High passenger throughput

Increased security

Reduction in staffing costs

Smallest footprint in the industry, reduced space requirements

Walkway width from 600mm to 900mm

165 mm width cabinet footprint

Plain or sloped entry leg options available

Power Failure: Fail Lock and Fail Safe options available

Torque-limited breakthrough option available (for fail-lock version)

Advanced detection for reliable passenger safety even with carry-on

Optional push button on exit end for deboarding open

Moving panel heights from 900mm to 1800mm for increased security

Controlling unit - NEP Lite controller

Local/remote override

Highly customizable through BGR GUI settings

Boarding Pass Reader System (options) Access IS -LSR116 / 118, 1 Desko - Cube / BCR504PRO/pro 504BCR

Passenger Display: 10.1' 800x1280 pixel

Gate Interface PC – fan-less high performance industrial module

OS: Windows 7 Embedded on SSD drive with EWS protection

Other travel ticket media NFC/OCR/RFID

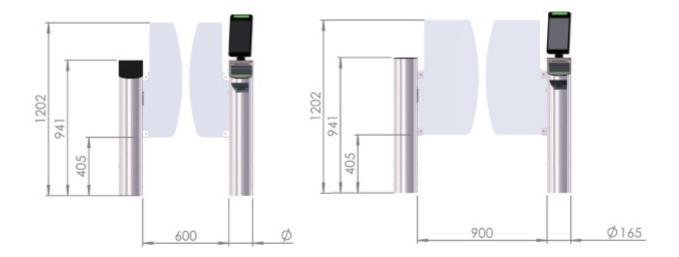
TECHNICAL DATA	
Power Supply	110/ 230Vac 50Hz/115Vac 60Hz
Power Rating	240VA during panel movement, 60 VA in standby
Operating temperature	-5°C to 40°C
IP Rating	IP 43
Flow Rates	In BCBP reading mode connected to the airport clearance system 10-12 PAX/ min (entry door in NO mde)
MCBF	10 million cycles




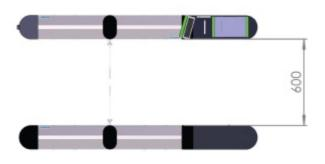


# **Site Preparation**

Concrete Base to specification at least (cube) 300N/mm<sup>2</sup> of resistance. Base to be flat and level to +/- 5mm over footprint area.









# Gunnebo PreSec







# International Standards

### CE compliance meeting the following

- 2006/42/EC Machine Directive
- 2004/108/EC EMC Directive

#### **Harmonized Norms**

- EN 60335-1 (2002) Safety of Household appliances and special electrical appliances
- EN16005 (2012) Safety in use of powered pedestrian doors
- EN 61000-6-4 (2002) Electromagnet compatibility generic standard, emission
- EN 61000-6-2 (2002) Electromagnet compatibility generic standard, immunity
- EN ISO 12100 (2010) Safety of households and similar electrical appliances

#### For further information please contact:

Gunnebo Entrance Control The Gate House Ashdown Business Park Michael Way Maresfield East Sussex TN22 2DU United Kingdom

> Phone: +44 (0)1825 761 022 E-mail: info@gunnebo.com Website: www.gunnebo.com



